


Chef Solus' Grain Group Bookmarks









## Chef Solus' Grain Group Bookmarks

Cute nutrition oriented bookmarks for kids to use during reading time.

Supplies:

- Construction paper
- Colored Crayons
- Scissors
- •Glue or Paste
- •Hole puncher
- •Yarn

Instructions:

•Print the sheet with the bookmarks.

•If black and white, decorate the bookmarks with your favorite colors.

•Cut out the bookmarks on the dotted lines

•Cut out a rectangular shape from construction paper is larger than the bookmark

•Paste the colored bookmark to the construction paper

•Punch a hole at the top of bookmark

 $\boldsymbol{\cdot}$  Thread a piece of yarn about 5-6 inches long through the hole and tie a knot

